
# UNIVERSITY OF GEORGIA® TECHNOLOGY RESOURCES GUIDE FOR FACULTY & STAFF















# **Table of Contents**



- 3 Getting Started with IT at UGA®
- 6 Login Accounts
- 8 Email
- 10 Getting Connected
- 11 Security
- 13 Instructional Resources
- 18 Communications

- 20 Listserv
- 21 Training
- **22** Technical Resources and Services
- **29** Research Computing
- **31** Data Reporting
- 33 Technical Information
- **34** Technical Assistance

# Getting Started with IT at UGA®



# Technology Help at the University of Georgia®

The University of Georgia® has a central IT department, called Enterprise Information Technology Services (EITS), to support enterprisewide systems for students, faculty, staff and visitors. EITS-supported systems include UGAMail, MyIDs, wireless networks and telephones.

Many colleges and units at UGA® also have their own technical support for their faculty and staff. These unit-level IT help desks are typically responsible for hardware support, and software and services specific to their department's needs. Faculty and staff are encouraged to become familiar with their departmental IT professionals and unit-specific services.

## **EITS Help Desk**

The EITS Help Desk is the central point of contact for enterprise-wide computing services for UGA® students, faculty, staff and visitors. The EITS Help Desk can assist with a variety of your tech needs during its operating hours. The EITS Help Desk does not provide hardware repairs.

Call: 706.542.3106

Email: helpdesk@uga.edu

Visit: eitshelpdesk.uga.edu

To view a listing of IT Help Desks for all colleges at the University, turn to pages 34 to 40.





#### **Tech Checklist**

If you're a new employee at the University of Georgia®, there are some basic steps for using technology at UGA®.

The following steps are intended to provide the basic resources for new employees. UGA® departments may require additional steps or provide additional resources.



#### **Accounts:**

- **MyID:** You will need your MyID to access many online resources at UGA®. Contact your HR personnel or director to establish your MyID. (See page 6)
- **MyID Profile:** Complete your MyID Profile, which establishes security measures in the event you forget your MyID password. (See page 6)
- **UGAMail:** Check your UGAMail account. Your UGAMail password is the same as your MyID password. Set up UGAMail on your phone and computer. (See page 8)



#### **Communications:**

- Wireless: Connect to the PAWS-Secure or eduroam wireless networks with your MyID on your mobile devices and laptop. (See page 10)
- **Wired:** Contact your department's IT professional to get connected to the wired network in your building. (See page 10)
- Phone: Contact your department's IT professional or Departmental Telephone Representative about phone service in your office. Set up voicemail, including recording your greeting. (See page 18)

## IT at UGA® (continued)



#### **Security:**

- SecureUGA: Complete your SecureUGA security awareness training as part of your onboarding process. (See page 11)
- UGAAlert: Register your contact information to receive emergency alerts via text, email or desktop notices. (See page 22)
- VPN: Install the software required to access UGA's® Virtual Private Network (VPN) for accessing web resources off campus. (See page 11)
- ArchPass Duo: Ask your supervisor if your job duties will require ArchPass Duo, UGA's<sup>®</sup> twofactor authentication service. Some systems require ArchPass Duo access for all users. (See page 11)



#### **Additional Steps:**

- UGA® Mobile App: Download the UGA® Mobile App on your phone to view bus routes and a map with locations of buildings, parking decks and other points of interest. (See page 22)
- Research IT: Learn about computing and IT resources available to researchers, including the Georgia Advanced Computing Resource Center (GACRC). (See page 29)
- **EITS Help Desk:** Know how to contact the EITS Help Desk for technical assistance for centrally-supported systems. (See page 3)
- Departmental IT Units: Know how to contact your department's IT staff for technical assistance, such as desktop support. (See pages 34-40)



# **Login Accounts**





## Accounts: UGA® MyID and UGA® ID

All UGA® faculty, staff and students have a MyID and UGA® ID number to access a number of services and resources at the University. Your MyID is the username that's required for accessing many UGA® resources, such as UGAMail, the wireless networks and the MyUGA Portal.

Your MyID is assigned and will include your initials and five random digits (example: gwb12345). New UGA® employees who need a MyID should contact their manager or HR representative to apply for a MyID.

Passwords for MyIDs must be changed every six months. Passwords must be between 10 and 16 characters in length; a combination of upper case letters, lower case letters, numbers and/or special characters; and cannot contain your name or username (MyID). You may not re-use a password you have used previously.

To avoid contacting the EITS Help Desk if you forget your password, complete the brief MyID Profile forgotten password service at **myid.uga.edu.** You'll be asked to provide a cell phone number to send a text message and a non-UGAMail email address for sending information if you forget your MyID password. If you don't complete your MyID Profile in advance, you must contact the EITS Help Desk if you forget your password.

You can change your MyID password at **myid.uga.edu.** 

**Your UGA® ID number**, which may begin with 810 or 811, is used instead of your Social Security number to access personal data. Your UGA® ID number appears on the back of your UGACard.







#### **Protect Your Password**

It's essential that you keep your MyID password safe and confidential. Your MyID password is your access to many UGA® online services, so protect your password.

#### **Keep in mind:**

- UGA® will never send you an email asking for your password. When in doubt about an email you've received, contact the EITS Help Desk.
- Never share your MyID password with anyone, including friends, family and colleagues.
- Never reuse your MyID password on other personal and professional websites.
  This will protect your MyID and your UGA® access in the event that any of the
  other websites are compromised.
- When you're done visiting a website that requires your MyID password, be sure to log out, especially on a public computer.



MyID passwords expire every six months. You will receive an email reminder prior to your password's expiration advising you to change your MyID password.







#### **UGAMail**

All UGA® faculty, staff and students have an account for UGAMail, the University-provided email service. UGAMail is powered by Microsoft's Office 365.

You can access your UGAMail through the web (**ugamail.uga.edu**), or by configuring a desktop client or an app on your phone to access your account. Instructions are available at **eitshelpdesk.uga.edu**.

To access your UGAMail on the web, type your complete email address with your MyID, followed by @uga.edu (YourMyID@uga.edu). The password is your MyID password.

A few departments have an alternate email provider instead of UGAMail (@uga.edu). Ask your department's IT professional about your email.

All official email communications to UGA® faculty and staff from administrative systems, such as payroll, are only sent to UGAMail addresses.

You can easily change your email address by visiting myid.uga.edu.



## **Email (continued)**



#### **Microsoft Resources**

UGAMail is powered by Microsoft's Office 365, which includes additional services as part of your UGAMail account. They include the following:

#### **OneDrive for Business**

An online file-sharing and storage service that gives you up to 1TB of free file storage. OneDrive for Business is ideal for storing and sharing documents, photos and videos with colleagues. You can create and edit Microsoft Word, Excel and PowerPoint documents in real time with colleagues. Use OneDrive for Business to backup files in the cloud.

#### **Skype for Business**

An instant messaging, video conferencing and online meeting solution. Skype for Business features online meeting capabilities, screen sharing, an interactive whiteboard and more. Skype for Business is ideal for small group online meetings with colleagues and students.

#### **Sway**

A web-based presentation tool, Sway allows people to create multimedia presentations, newsletters and reports from multiple sources, such as blogs and social media.

#### **OneNote**

A note-taking app, OneNote allows people to take notes, add pictures, PDFs and links to favorite sites and organize their notes more efficiently.

#### **UGAMail**

The University-provided email account given to all students, faculty and staff.

#### Calendar

UGAMail's calendar service by Outlook allows you to view the schedules of UGA® colleagues and more easily coordinate activities.



UGA® faculty, staff and students have free access to Microsoft Office 365 products for their personal devices.

Through your UGAMail account, UGA® employees and students can download free copies of Microsoft Word, Excel, PowerPoint, Outlook and more on up to 5 personal devices, including your phone, tablet and laptop with either Windows or Apple operating systems.

# **Getting Connected**





#### Wireless Networks

All UGA® faculty, staff and students with a MyID have access to two wireless networks while on campus.

PAWS-Secure is a secure wireless gateway to the Internet while on campus and is available in all UGA® buildings. Anytime you change your MyID password, you will be prompted on your device to update it in order to access PAWS-Secure.

Eduroam is also available in all academic and administrative buildings on campus. You sign into eduroam using your full email address (MvID@uga.edu) and password. The eduroam network also allows faculty to sign into the wireless networks at other universities using eduroam with their UGA® MyID credentials.



For more information about PAWS-Secure and eduroam, visit wifi.uga.edu.

#### Wired Connections

Buildings on campus include access to UGA's® wired network, which requires devices to be connected via an Ethernet cable.

To report problems with your wired connection, first contact your departmental IT professional for assistance. The EITS Help Desk may also provide assistance. Students, faculty and staff in specific buildings on campus may access the wired network through a selfregistration service called the Device Registration Portal (DRP). This simple process requires a MyID and password in order to register devices.

For more information, visit drp.uga.edu.

# Security



#### Virtual Private Network (VPN)

(VPN) allows you to access the UGA® campus network and computer resources securely from locations off campus. VPN is helpful for employees working off campus or using public networks.

The Remote Access Virtual Private Network Several UGA® resources may require you to be on the UGA® network in order to access those sites. By using the VPN, you have a secure connection that acts as a "tunnel" to the UGA® on-campus network.

Instructions are available at: eits.uga.edu/access\_and\_security/infosec/tools/vpn.



## SecureUGA: Security Awareness Training

All UGA® faculty, employees, student workers and contractors are required to complete annual security awareness training.

SecureUGA is an online, self-paced security awareness training program mandated by the University System of Georgia (USG). It helps UGA® employees and contractors understand, identify and respond appropriately to information security threats.

New employees complete their SecureUGA training as part of the onboarding process.

For information, visit secureuga.uga.edu.



#### **ArchPass Duo**

ArchPass Duo is a two-factor authentication service that adds a second layer of security to your online accounts. Two-factor authentication requires something you know (a password) and something you have (a physical device) to access specific UGA® resources, such

as the Remote Access VPN and the vLab. ArchPass Duo is also required for UGA® employees who need access to restricted information systems.

For information, visit archpass.uga.edu.

# **Precautions for Handling Sensitive and Restricted Data**

The University System of Georgia (USG) and UGA® have specific requirements for handling sensitive and restricted data, such as Social Security numbers, credit card numbers and protected health information.

Faculty and staff who handle sensitive and/or restricted information should be familiar with the policies and appropriate steps to protect that data.

For more information, visit infosec.uga.edu.

#### **SendFiles**

SendFiles allows users to send encrypted messages or large files to other UGA® users or people not associated with the University. Attachments in SendFiles can total up to 2GB.

For more information, visit sendfiles.uga.edu.





## Instructional Resources



#### Office of the Registrar

The Office of the Registrar serves faculty with a number of online services, including online grade roll submissions, the Tuition Assistance Program (TAP) and more.

For more information, visit reg.uga.edu.



#### **Athena**

Athena is the University's student information system. Athena provides online access for students to view academic and financial aid records, register for classes, pay tuition and fees, and update personal information. Faculty use Athena to import grades and view class lists.

For more information, visit athena.uga.edu.



### **eLearning Commons (eLC)**

UGA's® online learning management system is called eLearning Commons (eLC). eLC is available for instructors to post course assignments, learning materials, quizzes, class communications and more.

Faculty are automatically enrolled in eLC courses when they are listed as the Instructor of Record in Athena.

Students are automatically enrolled in eLC courses when they register for their classes.

The Center for Teaching and Learning (CTL) offers eLC workshops, tutorials and reference guides for faculty. Additional information is available at ctl.uga.edu/elc/faculty.

eLC is available via the MyUGA Portal at my.uga.edu.







DegreeWorks helps students and their advisors monitor progress toward degree completion.

Much like a checklist, it combines students' UGA® degree requirements and the coursework completed into an easy-to-read electronic worksheet that shows how courses completed count toward degree requirements.

DegreeWorks is available on the MyUGA Portal at my.uga.edu.



### **Kaltura**

Kaltura is a media storage and streaming solution for video, audio, images, and PDF files.

Kaltura media can be shared via **kaltura.uga.edu**, on your own website, or with students in eLC courses. Kaltura also provides methods for captioning media, making it accessible for all users.

For information about using Kaltura, visit ctl.uga.edu/kaltura.

Learn more about multimedia and accessibility at ctl.uga.edu/creating-multimedia.

## Instructional Resources (continued)



#### **Student Response Systems**

Student response systems facilitate student engagement with in-class polls, quizzes, and opportunities to provide feedback. There are two supported systems at UGA: TurningPoint, which allows instructors to require a clicker device or allows a bring your own device option; and Top Hat, which is bring your own device only.

Both TurningPoint and Top Hat are integrated with UGA's® learning management system, eLC. Integration allows instructors to share student response grades with their students via the eLC grade book.

For more information and a comparison of the supported systems, visit ctl.uga.edu/student-response.

# Media, Equipment Loan and Production Services

The Center for Teaching and Learning (CTL) offers a number of media and production services, including studio and on-site video recording, equipment loans, and an extensive collection of educational media available for checkout.

A number of units across UGA® also provide production services or equipment loan programs. Faculty may contact their own IT personnel for information.

For a list of CTL media and production services, see ctl.uga.edu/#media-and-production-services.

For the media catalog, visit media.ctl.uga.edu.





# Classroom Support and Learning Spaces

There are more than 600 classrooms at UGA®, most with technology for faculty and student use. The Center for Teaching and Learning provides access, training, and support for general assignment classrooms, and departments manage additional classrooms across campus.

Some classroom audio-video cabinets require a key. Instructors can check out keys for general assignment classrooms at CTL.

For policies and a list of available keys, visit ctl.uga.edu/equipment#checkout.

For more information, visit ctl. uga.edu/#classroom-support-and-learning-spaces.

Other units at the University may also provide access and technical support to classrooms.

# Online and Blended Teaching

A number of resources are available for faculty who wish to learn about teaching online, flipping the classroom, and blended models.

The Office of Online Learning and the Center for Teaching and Learning collaborate to provide best practices, resources, and consultation regarding these methods.

For more, visit online.uga.edu and ctl.uga.edu/teaching-online.



## Instructional Resources (continued)



### **Open Educational Resources**

Open educational resources (OER) are teaching, learning, and research resources that reside in the public domain or have been released under an open copyright license that permits everyone to freely retain, reuse, revise, remix and redistribute them.

OERs include full courses, course materials, modules, textbooks, streaming videos, tests, journal articles, and any other tools or materials used to support learning.

The University is actively engaging in the promotion and adoption of OERs by providing faculty members with resources and assistance to transition away from expensive textbooks to open educational resources. Many large, core courses have been involved in this adoption, resulting in millions of dollars in cost savings for students since 2013.

To learn more OERs at UGA® and about adopting OERs in your own courses, visit ctl.uga.edu/oer.



## **Faculty Consultation and Training**

Not sure where to start? Want to talk through a classroom problem? Need a refresher on a particular instructional program?

The faculty and staff at the Center for Teaching and Learning (CTL) are available to help.

Please complete a form at ctl.uga.edu/contact or call CTL at 706-542-1355.

## Communications



## **Telephone Services**

Telephone Services offers a variety of communication services for UGA®.

Services include new line activation or deactivation; moving, changing or installing phone lines; repairs; voicemail; conference calls; call centers; automated attendants; phone/PBX programming; long distance service; DSL order facilitation and AT&T Centrex services (both through the Georgia Technology Authority); call detail reporting; and E911 database support.

Each department has a designated Departmental Telephone Representative (DTR), who coordinates these services for their employees.

For more information, visit telephoneservices.uga.edu.



#### **Conference Calls**

For conference calls with six or fewer people, faculty and staff can use any University digital phone at no cost.

For conference calls with more than six people, a service is available through AT&T for a fee. Each Departmental Telephone Representative (DTR) coordinates an AT&T audio conferencing bridge for each department.

For more information, visit telephoneservices.uga.edu.

## Communications (continued)



### **Web Conferencing**

Web conferencing allows multiple people to collaborate online for meetings, presentations, virtual office hours and training sessions. Web conferencing includes audio and visual capabilities, including screen sharing.

For UGA® instructors looking for a web conferencing option, Blackboard Collaborate Ultra can be used on its own or within eLearning Commons (eLC) and is free. Collaborate Ultra offers webcam streaming, live audio, a shared whiteboard, text chat, application

sharing and more. Instructors may also record their sessions for playback at a later time. EITS and CTL jointly support Collaborate Ultra.

UGA® also offers GoToMeeting as an affordable web conferencing tool for departments for a cost recovery fee. GoToMeeting allows individuals to conduct online meetings from their desktops or mobile devices.

For more information about Blackboard Collaborate Ultra or GoToMeeting, visit eits.uga.edu/learning\_and\_training/web\_conferencing.



## **Video Conferencing**

Video conferencing is available for small classes, meetings, and events where attendees must participate from different locations.

Video conferencing saves time and money by allowing participants to interact in real time for events such as guest lectures, committee meetings, or interviews.

Several UGA® units offer video conferencing options. Faculty should contact their IT personnel for assistance. Departments without video conferencing equipment may contact EITS or the Center for Teaching and Learning (CTL).

For more information, visit eits.uga.edu/network\_and\_phones/video\_conferencing.



## Listserv

Listserv is an email list management service that allows faculty, staff, students and other people outside of the University to collaborate and share information with a large group of people.

UGA® students, faculty and staff can create lists and edit lists for their classes, projects or interest groups among subscribers. Listserv allows list owners to decide if their list will be a discussion group (allow other people to post messages) or only announcements. List owners can add and remove subscribers, moderate postings, schedule postings, and determine archive settings, among other features.

Messages to lists can be posted via an email or from UGA's® listserv website, which also allows list owners to modify settings for their lists.

For more information, visit listserv.uga.edu.

# **Training**





### Lynda.com

UGA® faculty, staff and students have free access to lynda. com, which is part of LinkedIn.

Lynda.com offers high-quality videos in the areas of design, technology, business skills, education, web development, photography and more. Lynda.com allows people to create custom playlists to share with colleagues, friends or students. Lynda.com has thousands of courses segmented by topic for people who want to view specified tutorials in a course.

Instructors can use lynda.com videos to supplement course materials by selecting specified courses or tutorials. Students can get a head start to their careers by learning additional skills through lynda.com courses.

Lynda.com is available via the MyUGA Portal at my.uga.edu.

### **Microsoft Imagine Academy**

Microsoft Imagine Academy is available to all UGA® faculty, staff and students. With Microsoft Imagine Academy, employees and students can prepare for industry-recognized certifications, such as the Microsoft Certified Solutions Expert (MCSE).

For more information about Microsoft Imagine Academy, visit eits.uga.edu/learning\_and\_training/microsoft\_imagine\_academy/.

## **Technical Resources & Services**

#### **UGA®** Elements

UGA® Elements is the University's professional profile system and is the primary source of data regarding the research, scholarship, service, awards and honors of UGA® faculty and postdocs.

All UGA® faculty have profiles in UGA® Elements and are required to confirm or enter their professional activities in the system as part of the annual evaluation process.

For information about UGA® Elements, including training materials, visit elements.uga.edu.

### **MyUGA Portal**

UGA's® Portal (**my.uga.edu**) is a one-stop website that allows students, faculty and staff to access their email and web-based University resources.

Some of the services included on the MyUGA Portal are:

- UGAMail
- Athena
- eLC
- Employee Services
- Lynda.com
- Parking Services
- DegreeWorks
- Food Services

## **UGA® Mobile App**

The UGA® Mobile App is the one central mobile app for the University for iOS and Android devices.

The UGA® Mobile App features several tools to make it easier to travel the Athens campus, including bus trackers, a building locator and parking services information. It also includes information on Recreational Sports, Food Services and athletic scores.

The UGA® Mobile App is available in the App Store for iPhone and iPad, and in Google Play for Android devices.

For information, visit mobileapps.uga.edu.

#### **UGAAlert**

UGAAlert is the University's emergency notification system.

In the event of an emergency, UGAAlert can send messages multiple ways, including text and email alerts, phone calls and desktop notifications.

UGA® students, faculty and staff can register their phone numbers and email addresses to receive UGAAlert messages. A desktop notification app is also available to download at software.uga.edu. Those without MyIDs can follow @ugaalert on Twitter for notifications.

For more information, or to register, visit ugaalert.uga.edu.

# **Technical Resources & Services (continued)**





#### **OneSource**

OneSource is a business transformation project to adopt leading business practices, align our systems with those used by the University System of Georgia, and to utilize a new finance and human resources administration system that is integrated, efficient, modern, and supports data-driven decision making.



All employees will see some change from this project, even if only in the way that their electronic paystub is distributed. The largest change will be in financial and human resources business processes, both centrally and distributed. Many others, including technical staff, administrative approvers, and grants administrators and researchers will experience changes in processes and systems.

Each school, college and unit has identified a Change Champion to help facilitate communication and provide input to the OneSource Project Team. The list of Change Champions is available on the OneSource website.

More information on the OneSource Project is available at onesource.uga.edu



## Technical Resources & Services (continued)



#### **vLab**

The vLab is UGA's® virtual computer lab that allows students to access all of the software available in a computer lab on their own phone, tablet or computer anytime, anywhere. The vLab includes SPSS. Stata and other software.

The vLab can be accessed by visiting vlab.uga.edu.



#### **Print Kiosks**

UGA® has a growing number of cloud-based print kiosks throughout its Athens campus. The wepa print kiosks allow students, faculty and staff to send documents from their device to the cloud to print from any of the print kiosks.

Documents can be sent to the cloud via wepa's website, or via an app installed on a mobile device or computer. They can also be submitted directly via a USB flash drive at a print kiosk. Copies can be paid for by credit card, debit card or Bulldog Bucks.

For more information, including a listing of print kiosk locations, visit printkiosk.uga.edu.



#### Qualtrics

Qualtrics is a web-based survey tool that's free for UGA® faculty, staff and students. Qualtrics allows users to create, implement and evaluate UGA®-branded surveys.

Qualtrics surveys are easy to create for research or instructional purposes. UGA® departments also use Qualtrics surveys to measure the effectiveness of programs and services. Faculty and staff may establish their Qualtrics account by contacting their departmental IT professional.

For more information, visit qualtrics.uga.edu.

#### LiveSafe

LiveSafe, a new safety app, allows individuals to have someone virtually walk with them and allows users to text the police.

To learn more about LiveSafe, visit prepare.uga.edu/resources/livesafeapp.

### **Contracts and Licensing**

Contracts & Licensing (formerly called IT Contracts and Licensing Administration) manages all aspects of IT contracts, licensing, renewals, services and vendor relations management at UGA®. C&L has the expertise to negotiate with vendors for costeffective IT solutions for the University, and its colleges and departments.

Products available from C&L include:

- Citrix GoToMeeting
- Adobe Creative Cloud
- Mathematica
- Microsoft software products
- IBM-SPSS

Products may be limited for installation to only departmental-owned devices and or personally-owned devices. In addition, MATLAB is available for faculty, staff and students to install on their work or personal computers.

For more information, visit eits.uga.edu/hardware\_and\_software/itcla.

## **Purchasing Software**

The University System of Georgia (USG) offers affordable, brand-name software and services for work and personal devices for faculty, staff and students. Under its work-at-home resources, employees can purchase and install products from Microsoft and Adobe.


For more information, visit srs.usg.edu.







## **Technical Resources & Services (continued)**



## **Boyd Data Center Hosting**

UGA's® Boyd Data Center offers server hosting for UGA® colleges, departments and administrative units.

By hosting departmental servers in the Boyd Data Center, crucial data is kept secure and safe. while remaining accessible to departmental IT professionals. The 16.000-square-foot center is supported by an enterprise class generator, remote camera monitoring, secure card access, two commercial UPS units, and a gas-based fire-suppression system.

Hosting servers at the Boyd Data Center allows departments to free up their IT staff to focus on other systems.

For more information, visit eits.uga.edu/servers\_and\_storage/ boyd data center.

## **On-Demand Services**

Along with University-wide services, EITS partners with departments at the University to meet their needs. These services are provided on a cost recovery basis.

By using **cost recovery services**, UGA® departments are provided these services at a significant cost savings. Cost recovery services are ideal for smaller units or departments who want their services centrally managed.

#### Cost recovery services include:

- Institutional File Storage (IFS)
- End user desktop support
- Secure Virtual desktops
- Virtual servers
- Network support

For more information, including rates, visit eitscostrecovery.uga.edu.



#### Research IFS

Research IFS is an affordable option for researchers who want a centrally managed file storage option for backup/archive purposes. This is not intended for production copies of data but rather for redundant copies for emergency purposes. This cost recovery service is available to UGA® faculty, postdocs and research staff for \$10 per month for each terabyte (TB). Other IFS options include Standard IFS for basic file storage needs and Secure IFS for storage of sensitive data.

For more information, visit eits.uga.edu/servers\_and\_storage/ifs/ifs\_services/.



#### eResearch Portals

eResearch portals assist UGA® researchers with managing their research. The Grants Portal provides access to information regarding proposal and awards. The Institutional Review Board (IRB) Portal and Artemis provide access to information regarding human subjects and animal research protocol status and approvals. The ANOPS Portal enables researchers to manage animal orders. All portals provide real-time data, and are accessible at any time, from any place by researchers and research administrators who are assisting them. All portals are accessed with a UGA® MVID. Training on use of the portals is available through Sponsored Projects Administration, Human Subjects Office, and Office of Animal Care and Use.

To access research portals, visit research.uga.edu/portal/researchers.




### Web Application Development

UGA® departments and units that need assistance with developing websites and web applications may contact the Carl Vinson Institute of Government's Office of Information Technology Outreach (ITOS), as an option. EITS no longer offers web application development.

For more information about ITOS, visit cviog.uga.edu/itos.

# **Research Computing**





#### **GACRC**

The Georgia Advanced Computing Resource Center (GACRC) at the University of Georgia® provides largescale computing services and solutions for University researchers.

The GACRC offers technical expertise to manage high-performance

computing platforms, software, storage, physical security, cyber security and telecommunications.

Researchers have used the GACRC's resources to process complex data and perform difficult computations in the areas of public health, physics, engineering, bioinformatics, marine sciences, and educational psychology, to name just a few.

#### The GACRC offers expertise in:

- High Performance Computing (HPC) cluster system administration, including cluster design and operating systems
- Storage administration, including user data management and performance optimization
- System integration and administration
- Software selection, maintenance and troubleshooting
- Consultation and training in the use of GACRC resources

The GACRC is the result of a collaborative partnership between the Office of Research and the Office of the Vice President for Information Technology. The GACRC is administered by EITS.

For more information, visit gacrc.uga.edu, email gacrc@uga.edu or call 706-542-0355.



## More Research IT **Services**

A number of free and cost-recovery services are available to the UGA® research community including data management planning, computing services, storage and backup services, and archives.

Some services, such as the GACRC and Amazon Web Services, are campus-wide. Many colleges also offer college-specific IT resources, services, and support for their researchers. These services may be independently offered or in partnership with campus-wide services.

For more information on available research IT services, visit researchit.uga.edu

# **Data Reporting**



# Office of Institutional Research

The Office of Institutional Research (OIR) is responsible for the collection, organization and analysis of data to support institutional management, operations, decision-making, and planning functions at UGA®. The office also processes University-wide data leading to broadly based institutional perspectives and understanding.

OIR offers the Fact Book, an annual publication that provides current and historical information on UGA® admissions, student enrollment, degrees conferred and other areas.

OIR also provides the FACTS (Facilitated Access to Campus Trends and Statistics) website, which contains key information and data about UGA®'s colleges, schools and departments.

In addition, OIR supports the Academic Program Review and Support Unit Review processes, which provide a unit-by-unit historical look at student enrollment, faculty headcounts, facilities summaries, staff headcounts, and other key information.

OIR also provides data and reports to support faculty grant applications and other faculty needs.

To view the Fact Book, access the online FACTS system or for more information, visit oir.uga.edu.

## **Student Information Reports**

The ConnectUGA website offers a onestop shop process to access reports developed from the Banner student information system.

Users may view a list of reports already available to the UGA® community, request access to an existing report, request creation of a new report and view the status of report requests being developed as part of the ConnectUGA initiative and functional units, such as the Registrar's Office.

For more information, visit connectuga.uga.edu.



# **Technical Information**



#### **Status Website**

The UGA® Status website provides information about maintenance efforts, outages and service changes to University systems, such as email and the wireless networks.

The Status website is a valuable resource for getting the latest information about UGA® services.

For more information, visit status.uga.edu.



#### **EITS Social Media**

EITS posts the latest information about IT-related services and maintenances at the University on its Facebook page (facebook.com/uga. eits) and Twitter feeds (@uga\_eits and @uga status).





## **Technical Assistance**



### Other IT Help Desks

Many colleges and units at UGA® also have their own technical support for their faculty and staff. These unit-level IT help desks are typically responsible for hardware support, and software and services specific to their department's needs.

Faculty and staff in these colleges and units may need to contact their departmental IT staff for assistance.

#### **College of Agricultural and Environmental Sciences OIT:**

Website: caes.uga.edu/unit/oit Blog: blog.caes.uga.edu/tech

Request Help: servicedesk.caes.uga.edu

**Services:** Desktop and software support, classroom support and design, online meetings, computer equipment purchases, website design and hosting, accessibility guidance, technology training and consultation, internal business support.

Athens Campus Help Desk:

**Phone:** 706-542-2139 **Email:** oithelp@uga.edu **Griffin Campus Help Desk:** 

Phone: 770-228-7247 Email: grifoit@uga.edu

Website: grfoit.griffin.uga.edu

Tifton Campus Help Desk:

Phone: 229-386-3594 Email: helptif@uga.edu

# Technical Assistance (continued)



#### Franklin College of Arts and Sciences Office of Information Technology:

Website: oit.franklin.uga.edu

**Services:** A complete service catalog is available on our website.

Help Desk request form: helpdesk.franklin.uga.edu

Help Desk number: 706-542-9900

Help Desk email: helpdesk@franklin.uga.edu

#### The School of Law:

Website: law.uga.edu/information-technology-services-faculty; law.uga.edu/information-technology-services-staff

Services: Laptop borrowing; instructional support; support for multimedia classrooms and video services for faculty.

Help Desk number: 706-542-0895

Help Desk email: lawit@listserv.uga.edu

#### The College of Pharmacy:

Website: helpdesk.rx.uga.edu

Services: PC and Apple desktop and laptop setup; PC and Apple hardware and software support; printer and computer peripheral support; PC and printer quotes; mobile device support for Android and Apple tablets and phones; classroom audio and visual support; videoconferencing scheduling and support; Mediasite support; eLC support; and network connectivity and support (Athens, Albany and Savannah).

**Help Desk numbers:** Help Desk email: adminhelp@rx.uga.edu

Computer/Network Support: 706-583-0143

**Classroom Support:** 706-542-1396

#### The Warnell School of Forestry and Natural Resources:

Website: warnell.uga.edu/intranet/technologywarnell

Services: Support for all information and instructional technologies including networking. classroom technology, computer labs, desktop computers, printing, and web sites.

Help Desk number: 706-542-4297

Help Desk email: warnell-help@uga.edu

#### Office of Research IT Operations:

Website: tinyurl.com/UGAResearchIT

Services: Check on research systems; get support with applications and services; find links to all research applications; search for a solution; and get the latest news about Research IT Operations.

**Help Desk number:** 706-542-5936 Help Desk email: oisd@ugaovpr.atlassian.net

## Technical Assistance (continued)

#### The College of Education:

Website: coe.uga.edu/about/technology

Services: Copy, print, scan, and fax services; equipment checkout; digital audio and video support; eLC support; video conferencing; classroom and general tech support via a first-tier help desk and dedicated support personnel in each department.

Help Desk number: 706-542-HELP (4357) or 706-542-8007

Help Desk request form: coe.uga.edu/intranet/forms/tech-support

#### The Graduate School:

Website: grad.uga.edu

**Services:** Application processing, Grad Status (an online portal for applicants, students, faculty, and staff), tech support (for Graduate School staff), poster printing service (for graduate students), lobby computers (for graduate students and applicants), student/applicant data analysis/reporting, and other critical services.

**Help Desk number:** 706-542-1739 (ask for IT Help Desk)

Help Desk email: gradit@uga.edu

#### The Terry College of Business:

Website: terry.uga.edu/oit

**Services:** A complete service catalog is available on our website.

**Help Desk number:** 706-542-6799 Help Desk email: help@terry.uga.edu



#### The Grady College of Journalism and Mass Communication:

Website: grady.uga.edu

Services: Provides administrative and organizational IT support; instructional and technology support;

hardware and software support and installation; web site development.

General Computer Support: gradyhlp@listserv.uga.edu **Web Site Support:** gradyweb@listserv.uga.edu

#### The College of Family and Consumer Sciences:

Website: fcs.uga.edu/otis

Services: Classroom and instructional support; computer hardware and software support; file and print support; network support; IT security; website development and administration; and administrative and

organizational IT support.

Help Desk number: 706-542-4864 Help Desk email: helpdesk@fcs.uga.edu

#### The College of Veterinary Medicine:

Website: vethelp.vet.uga.edu

Services: Serving faculty, staff, and student needs in areas, including desktop, laptop, tablet, and mobile device imaging and troubleshooting; software and hardware consultation and quotes; audio visual service support in procedural and instructional spaces; lecture capture services and support; hospital and laboratory information system support, including data retrieval requests; clinical observation, digital microscopy and diagnostic imaging system support; virtual server and storage provisioning; system integration, process analysis; and technology project support; main campus and external institution IT liaison services.

Help Desk number: 706-542-5124 Help Desk email: vethelp@uga.edu

## Technical Assistance (continued)

#### The School of Social Work ITS:

Website: ssw.uga.edu/its.html

Services: Client support and consulting; hardware and software installation and configuration; troubleshooting, purchasing and training; technology integration in the classroom; technical resources management; online systems and applications; web development and delivery; web site maintenance; systems management; network and server management; file sharing / service; and internet support.

Help Desk number: 706-542-5454 Help Desk email: itshelp@ssw.uga.edu

#### The College of Environment and Design:

Website: tech.ced.uga.edu

Services: Classroom, lab, faculty, and staff support for Jackson Street and Tanner Buildings, Bishop House, Denmark Hall, Founders Memorial Garden and House, and Broad Street Studios Building 1. Walkup scanning for up to 11" x 17" and sheet scanning for up to 40" wide. Two laser engraver/cutters for class project support. Printing services and equipment checkout.

Help Desk number: 706-542-4463 Help Desk email: cedhelp@uga.edu

#### The School of Public and International Affairs:

Website: support.spia.uga.edu

Services: Classroom, computer lab, and client support for SPIA students, faculty, and staff; system administration support; and organizational IT support.

Help Desk number: 706-542-6322; 706-542-2106 Help Desk email: spiait@uga.edu



#### The College of Public Health:

Website: publichealth.uga.edu/cphoit

Services: Support for administrative, instructional and research needs; desktop support for hardware and software installation; consulting and preparation of quotes for IT equipment; instructional support for all CPH facilities, including audio visual, video conferencing, student computer labs (Rhodes Hall at HSC and Environmental Health Science Department on the main UGA® campus), and classroom support for CPH faculty; poster printing in room 008, Rhodes Hall for all students at a cost of \$30 per poster; server administration, networking, and security support for CPH facilities.

Help Desk ticketing system: helpdesk.publichealth.uga.edu

#### The School of Ecology:

Website: ecology.uga.edu

Services: Provides hardware and software technical support; IT purchase recommendations; requests for web space and file storage; equipment checkout of laptops, projectors, and presenters; poster printing.

Help Desk number: 706-542-6011

Help Desk email: oseithelpdesk@uga.edu

#### The College of Engineering:

Website: engineering.uga.edu

Services: Classroom audio/visual support; desktop support, IT equipment purchases, large scale plotting, network storage, network support, software licensing, web hosting and virtual server hosting.

Help Desk email: support@engr.uga.edu











#### **Enterprise Information Technology Services**

www.eits.uga.edu helpdesk@uga.edu | 706.542.3106 101 Cedar Street Athens, GA, 30602-1130

Printed Fall 2017

